

# 2024 BENEFITS ENROLLMENT GUIDE

**OCTOBER 16 - 31, 2023** 





- What's new for 2024 Page 2
- What you need to do Page 3
- Your benefit options Page 5
- Using online tools *Page 17*



HEALTH

WEALTH

CAREER

FAMILY

WELLNESS

# 2024 OPEN ENROLLMENT

# Dear CPChem Colleagues,

CPChem is committed to delivering a robust and competitive benefits package designed to enhance the well-being of our employees and their families. This 2024 Open Enrollment Guide offers a comprehensive overview of the benefits available to you and your family to help you make informed healthcare decisions.

Open Enrollment is your annual opportunity to choose the benefits that best suit your individual and family needs. This year's Open Enrollment period will run from Oct. 16 - 31, 2023.

We are excited to share with you the improvements we have made to our benefits package for the upcoming year, all aimed at further enhancing your experience as a valued employee in our organization.



# Here are some highlights of key changes for 2024:

- Medical rates will increase slightly by 1.2%, with no increase to dental or vision rates for 2024. Based on recent benchmarks, we believe this medical rate increase is substantially below the national average. This is a testament to our medical and prescription drug administrators' performance and your preventive care diligence.
- We're simplifying the incentive design for *Your Journey to Wellness* and adding more ways to earn rewards, incorporating more elements of physical, financial, emotional and social well-being.
- We're changing the Employee Assistance Program (EAP) provider from Magellan to HealthAdvocate, consolidating our health advocacy and EAP vendor-partners for a streamlined process to find and receive mental health care when needed.
- We're adding a CPChem 401(k) Plan student loan repayment matching program, up to existing match limits, to provide potential 401(k) contribution relief to employees resuming student loan repayments.

Additional information about these and other exciting changes can be found within this guide. I encourage you to take time to review this information with your families. If you have questions about your benefits or Open Enrollment, contact your local HR Business Partner or the CPChem Benefits Service Center.

Thank you for your commitment to making CPChem the employer of choice. Your dedication and hard work are what drive our success, and we remain committed to providing the best possible benefits to support you and your loved ones.

All the best.

Maricela Caballero

Senior Vice President, Human Resources

Maucela Caballess



# What's New for 2024

The following changes are effective Jan. 1, 2024, unless otherwise noted.

# **Premiums for Health Care Coverage**

- U.S. medical plan premiums will increase slightly by 1.2% for 2024.
- U.S. dental and vision plan premiums will remain the same as 2023.

# **Value CDH Plan Changes**

- The Value CDH Plan annual deductibles will increase to \$1,600 for employee-only coverage and \$3,200 for all other coverage levels to comply with 2024 IRS requirements for high deductible health plans.
- U.S. medical plan participants who enroll in the Value CDH Plan will have access to PrudentRx, a program that will cover specialty drugs on the plan's formulary at 100%, after your deductible has been satisfied, by maximizing the value of the manufacturer's coupons on your behalf. You must enroll in PrudentRx to participate; otherwise, you will pay 30% coinsurance after deductible for eligible specialty drugs.

# **Wellness Program Changes**

- The Your Journey to Wellness program will be redesigned, giving you more choices in the activities you can complete to earn up to \$250 in rewards per year.
- You can choose to complete any combination of the following wellness activities to earn up to \$250 in rewards:
  - Wellness check-up: \$100
  - Biometric screening: \$50
  - In-range metabolic syndrome and clean nicotine (or three coaching calls): \$50
  - Routine dental exam and teeth cleaning: \$25
  - Financial wellness activity: \$25
  - NEW! Participate in a Company-wide steps challenge: \$25
  - NEW! Well-being LMS video: \$25

# Premiums for Group Legal Plan Coverage

 Premiums for Group Legal Plan coverage are decreasing from \$16.50/month to \$14.85/month.

# Life and AD&PL Insurance Changes

 Company-provided Basic Life and Basic Accidental Death & Personal Loss (AD&PL) maximums will increase from \$250,000 to \$300,000.

- Employee Supplemental Life insurance maximums will increase from \$500,000 to \$600,000. The combined maximum of Basic and Employee Supplemental Life insurance will increase to \$900,000.
- During this year's Benefits Open Enrollment, you
  will be eligible to elect an increase in your current
  Employee Supplemental Life insurance of one times
  annual base pay without providing Evidence of
  Insurability, up to the guaranteed issue amount,
  which is the lesser of three times annual base pay
  or \$400.000.
- If you wish to enroll in Employee Supplemental Life coverage for the first time or increase your coverage over the guaranteed issue amount, you'll be required to complete a simplified five-question Evidence of Insurability questionnaire.

# **Employee Assistance Program (EAP) Changes**

■ The EAP provider will change from Magellan to HealthAdvocate. You can reach HealthAdvocate at 1-866-799-2731 or online at <a href="https://www.healthadvocate.com/members">www.healthadvocate.com/members</a>.

# **HSA/FSA Contribution Limit Increases**

- The annual contribution limit for the Health Savings Account (HSA) will increase to \$4,150 for employee-only coverage and \$8,300 for all other coverage levels, which includes CPChem's contribution.
- The annual contribution limit for the Health Care Flexible Spending Account (HCFSA) and Limited-Purpose Flexible Spending Account (LPFSA) will increase if the 2024 limits are announced by the IRS prior to Open Enrollment.

# 401(k) Plan Enhancement

• The CPChem 401(k) Plan will implement a student loan repayment matching program, up to existing match limits. Enrollment is required. You can find more information about this program online at www.netbenefits.com.

# **Elimination of Programs with Low Utilization**

- Due to low participant usage, the targeted \$0 copay prescription drug incentive for participating in the BCBS Empower+ condition management program will be discontinued.
- The provider finder feature will be removed from HealthAdvocate. You can continue to locate in-network medical providers at <u>www.bcbstx.com</u>.

# What You Need to Do

Open Enrollment for your 2024 health and welfare benefits runs from Oct. 16 – 31, 2023. You may or may not need to actively enroll — depending on your current benefits and the changes you wish to make for 2024.

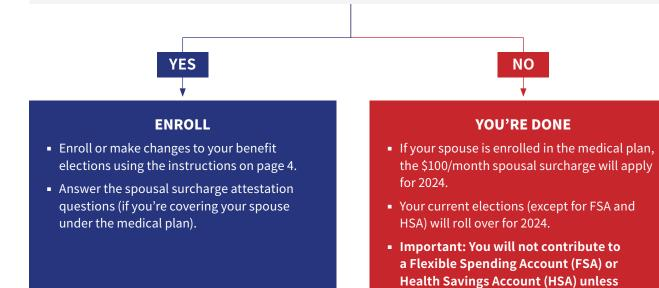
# **UNDERSTAND YOUR OPTIONS**

- Review your current coverages and your 2024 options and costs online at digital.alight.com/cpchem.
- Use online support tools at <a href="www.mycpchembenefits.com">www.mycpchembenefits.com</a> and <a href="www.healthadvocate.com/members">www.healthadvocate.com/members</a>. See page 17 for details.

# **ANSWER THESE QUESTIONS**

- Are you covering your spouse under the medical plan? If so, you MUST answer the spousal surcharge attestation questions every year during Open Enrollment.
- Do you want to contribute to a Flexible Spending Account (FSA) or Health Savings Account (HSA) for 2024?
- Do you need to add or remove a dependent from coverage?
- Do you need to add/update beneficiary designations?
- Do you want to change any of your current coverages?
- Do you want to enroll in a benefit in which you were not enrolled for 2023?

you make a new election for 2024.



### **Enroll**

If you answered "yes" to one of the questions on page 3, you should enroll for 2024. You can enroll online or by calling the CPChem Benefits Service Center.

### Enroll online

- Enroll through the CPChem Benefits Service
  Center website at <u>digital.alight.com/cpchem</u>.
  If you haven't logged in to the website before,
  you'll need to provide basic identifying
  information (last four digits of your Social
  Security number, date of birth and home ZIP
  code), and you will be prompted to create a
  password when you register for the website.
- You can also find a link to the enrollment website on MySphere by clicking on "Benefits Service Center" under "My Benefits."

# THINGS TO CONSIDER

- If you don't confirm during Open
   Enrollment that your covered spouse is not eligible for medical coverage through their employer (other than CPChem), you will be assessed a \$100/month pre-tax spousal surcharge in 2024.
- If you want to contribute to a Flexible Spending Account (FSA) in 2024, you must enroll for coverage during Open Enrollment.
- You can make or change your Health Savings Account (HSA) contribution elections at any time, but Open Enrollment is a convenient time to do so.

# Enroll by phone

 Call the CPChem Benefits Service Center at 1-833-964-3575. Representatives are available Monday through Friday, from 8 a.m. to 5 p.m., Central time.

# **REMEMBER!**

- You can go online or call and make changes as many times as you like during the Open Enrollment period.
- The final elections in place on Oct. 31, 2023, will be the ones that are effective Jan. 1, 2024.

### **DON'T FORGET!**

You can earn up to \$250 in rewards in 2023 by completing different activities through the *Your Journey to Wellness* program by Dec. 10, 2023. For more information, visit www.mycpchembenefits.com/wellness.



# Medical Plan

# **Medical Plan Comparison Chart**

You have three medical plan options from which to choose — the *Value CDH Plan*, the *Choice PPO Plan* and the *Select EPO Plan*.

	VALUE CDH PLAN¹		
	In-Network <sup>2</sup> Out-of-Network <sup>2</sup>		
BCBS network	Blue Choice PPO network		
Deductible	\$1,600/Employee-Only \$3,200/Employee + Spouse <sup>3</sup> \$3,200/Employee + Child(ren) <sup>3</sup> \$3,200/Employee + Family <sup>3</sup>	\$ 2,250/Employee-Only \$ 4,500/Employee + Spouse <sup>3</sup> \$ 4,500/Employee + Child(ren) <sup>3</sup> \$ 4,500/Employee + Family <sup>3</sup>	
Out-of-pocket maximum	\$4,500/Employee-Only \$9,000/Employee + Spouse \$9,000/Employee + Child(ren) \$9,000/Employee + Family	\$ 6,750/Employee-Only \$13,500/Employee + Spouse \$13,500/Employee + Child(ren) \$13,500/Employee + Family	
Lifetime maximum benefit	Unlimited		
	For the following treatments and services, the medi	cal plan options pay:	
Preventive Care⁴			
Routine physicals (includes labs)	100% — deductible waived	50%	
Annual well-woman exam (includes labs)	100% — deductible waived	50%	
Mammograms (routine for women ages 39 and over)	100% — deductible waived	50%	
Well-child care (includes labs)	100% — deductible waived	50%	
Physician Office Visits			
Primary care office visits (surgical & non-surgical)	Preventive: 100% — deductible waived Non-preventive: 70%	Preventive: 50% Non-preventive: 50%	
Specialist office visits (surgical & non-surgical)	70%	50%	
MDLIVE phone or online video consultation	70%	N/A	
Lab & X-ray	Preventive: 100% — deductible waived	Preventive: 50%	
	Non-preventive: 70%	Non-preventive: 50%	
Maternity care	Prenatal office visits: 100% — deductible waived <sup>6</sup> . All other visits/services covered at 70%	50%	
Emergency Services			
Hospital emergency room	70%	70%	
Urgent care	70%	50%	
Non-emergency use of the emergency room	Not covered	Not covered	
Ambulance	70%	70%	
Outpatient Services BDC/BDC+ locations	900/	N /A	
(certain services)8	80%	N/A	
Outpatient surgery	70%	50%	
Physician/surgeon and related professional fees (non-office visits)	70%	50%	
Hospital Services			
BDC/BDC+ locations (certain services) <sup>8</sup>	80%	N/A	
Per confinement copay	Not applicable	Not applicable	
Inpatient and outpatient (not BDC/BDC+) <sup>8</sup>	70%	50%	

Please see the footnotes on pages 7 – 8.

	CHOICE	SELECT EPO PLAN		
	In-Network <sup>2</sup>	Out-of-Network <sup>2</sup>	In-Network Only <sup>2</sup>	
BCBS network		PPO network	Blue Choice PPO network	
Deductible	\$ 600/Employee-Only \$1,200/Employee + Spouse \$1,800/Employee + Child(ren) \$1,800/Employee + Family	\$ 900/Employee-Only \$ 1,800/Employee + Spouse \$ 2,700/Employee + Child(ren) \$ 2,700/Employee + Family	\$ 400/Employee-Only \$ 800/Employee + Spouse \$1,200/Employee + Child(ren) \$1,200/Employee + Family	
Out-of-pocket maximum	\$3,000/Employee-Only \$6,000/Employee + Spouse \$9,000/Employee + Child(ren) \$9,000/Employee + Family	\$ 4,000/Employee-Only \$ 8,000/Employee + Spouse \$12,000/Employee + Child(ren) \$12,000/Employee + Family	\$2,000/Employee-Only \$4,000/Employee + Spouse \$6,000/Employee + Child(ren) \$6,000/Employee + Family	
Lifetime maximum benefit	Unli	mited	Unlimited	
	For the following treatments and	services, the medical plan options p	ay:	
Preventive Care⁴				
Routine physicals (includes labs)	100% — deductible waived	60%	100% — deductible waived	
Annual well-woman exam (includes labs)	100% — deductible waived	60%	100% — deductible waived	
Mammograms (routine for women ages 39 and over)	100% — deductible waived	60%	100% — deductible waived	
Well-child care (includes labs)	100% — deductible waived	60%	100% — deductible waived	
Physician Office Visits				
Primary care office visits (surgical & non-surgical)	Preventive: 100% — deductible waived	Preventive: 60%	Preventive: 100% — deductible waived	
	Non-preventive: 80%	Non-preventive: 60%	Non-preventive: 100% after \$35 copay <sup>5</sup>	
Specialist office visits (surgical & non-surgical)	80%	60%	100% after \$50 copay⁵	
MDLIVE phone or online video consultation	80%	N/A	100% after \$20 copay — deductible waived	
Lab & X-ray	Preventive: 100% — deductible waived	Preventive: 60%	Preventive: 100% — deductible waived	
	Non-preventive: 80%	Non-preventive: 60%	Non-preventive: 90% <sup>5</sup>	
Maternity care	Prenatal office visits: 100% — deductible waived <sup>6</sup> . All other visits/services covered at 80%	60%	Prenatal office visits: 100% — deductible waived <sup>6</sup> . All other visits/services covered at 90% <sup>5</sup>	
Emergency Services				
Hospital emergency room	80%	80%	90% after \$150 copay (waived if admitted) <sup>7</sup>	
Urgent care	80%	60%	100% after \$75 copay — deductible waived	
Non-emergency use of the emergency room	Not covered	Not covered	Not covered	
Ambulance	80% — deductible waived 80% — deductible waived		100% — deductible waived <sup>7</sup>	
Outpatient Services				
BDC/BDC+ locations (certain services) <sup>8</sup>	90%	N/A	100%	
Outpatient surgery	80%	60%	90%	
Physician/surgeon and related professional fees (non-office visits)	80%	60%	90%	
Hospital Services				
BDC/BDC+ locations (certain services) <sup>8</sup>	90%	N/A	100%	
Per confinement copay	\$250	\$250	\$250	
Inpatient and outpatient (not BDC/BDC+) <sup>8</sup>	80%	60%	90%	

Please see the footnotes on pages 7 – 8.

	VALUE CDH PLAN <sup>1</sup>		
	In-Network <sup>2</sup>	Out-of-Network <sup>2</sup>	
Other Covered Services			
Spinal manipulation (limits apply) <sup>9</sup>	70%	50%	
Assisted Reproductive Technology (ART), including in vitro fertilization (limits apply) <sup>10</sup>	70%	50%	
Sterilization (tubal ligation/ vasectomy)	Tubal ligation, including ancillary services: 100% — deductible waived; vasectomy covered at 70%	50%	
Short-term rehabilitation (limits apply) <sup>11</sup>	70%	50%	
Autism treatment (inpatient/ outpatient services, medication management and diagnostic services, and Applied Behavioral Analysis (ABA); speech, occupational and physical therapy, each up to 60 visits/year)	70%	50%	
Hearing aids (maximum benefit of \$3,000 every 36 months)	70%	50%	
Routine eye exam <sup>4</sup>	100% — deductible waived	50%	
Routine hearing exam⁴	100% — deductible waived	50%	
Gym Membership	\$19 initiation fee and \$19/month to \$99/month access charge, based on gym tier	Not covered	
Travel Expense Reimbursement	100% of travel and lodging expenses to obtain covered services not available within 100 miles of the patient's home. Maximum of \$50/day per person for patient and one approved caregiver (or two approved caregivers for a child). Annual limit of \$10,000/year per patient.		
Prescription Drug Coverage			
	For covered prescription drugs, you	рау:	
Deductible		\$10/\$20 generic preventive drug copays OH Plan medical deductible	
Retail (30-day supply)	Generic Preventive Drugs: \$ list of drugs and conditions	i10 copay from a designated (deductible waived)	
	Other Preventive Drugs:		
	• Preferred Brand: 20%, \$25	5 min. and \$100 max.	
	• Non-Preferred Brand: 30%	6, \$50 min. and \$200 max.	
	Other Non-Preventive Drugs (deductible applies): 30%		
Specialty Drugs	\$0 copay (after deductible) if enrolled in PrudentRx <sup>12</sup>		
(30-day supply)	If not enrolled in PrudentRx: 30% (deductible applies) <sup>13</sup>		
Mail-Order and CVS Retail (90-day supply)	Generic Preventive Drugs: \$20 copay from a designated list of drugs and conditions (deductible waived)		
	Other Preventive Drugs:		
	<ul><li>Preferred Brand: \$ :</li><li>Non-Preferred Brand: \$1:</li></ul>		
	Other Non-Preventive Drug	s (deductible applies): 30%	

- <sup>1</sup> For the Value CDH Plan and the Choice PPO Plan, in-network expenses don't apply to the out-of-network deductible or out-of-pocket maximum, and out-of-network expenses don't apply to the in-network deductible or out-of-pocket maximum.
- <sup>2</sup> Unless otherwise noted, benefits paid at 90%, 80%, 70%, 60% or 50% co-insurance are paid only after the deductible has been met.
- <sup>3</sup> For the Value CDH Plan only, the deductible is the same whether you and your family sign up for Employee + Spouse, Employee + Child(ren), or Employee + Family coverage, and there are no individual sub-limits for each covered person. The full deductible can be met by one family member or a combination of family members.
- $^{4} \ \ \text{For limits, see the Preventive Care Guidelines on } \underline{www.mycpchembene fits.com/health}.$
- <sup>5</sup> For the *Select EPO Plan* only, lab and X-ray charges for services performed at a doctor's office and billed as part of the visit are covered by the office visit copay. When these services are not performed at the time of the office visit, are performed at another facility or are performed by an entity other than the doctor's office, you and/or your family must first meet your deductible, and then the expense will be covered at 90%. The deductible is waived for preventive services regardless of where services are performed.
- <sup>6</sup> 100% coverage for prenatal office visits does not include inpatient admissions, high risk specialist visits, ultrasounds, amniocentesis, fetal stress tests, certain diagnostic lab tests or delivery including anesthesia.
- <sup>7</sup> In a medical emergency, out-of-network hospital emergency room and ambulance will be covered at the in-network level.
- 8 Eligible services at Blue Distinction Centers (BDCs) and Blue Distinction Centers+ (BDC+) include cardiac care, knee/hip replacement, spine surgery and maternity care.

	CHOICE P	SELECT EPO PLAN		
	In-Network <sup>2</sup>	Out-of-Network <sup>2</sup>	In-Network Only <sup>2</sup>	
Other Covered Services				
Spinal manipulation (limits apply)9	80%	60%	100% after \$50 copay	
Assisted Reproductive Technology (ART), including in vitro fertilization (limits apply) <sup>10</sup>	.RT), including		90%	
Sterilization (tubal ligation/ vasectomy)	Tubal ligation, including ancillary services: 100% — deductible waived; vasectomy covered at 80%	60%	Physician services covered at 100% after \$100 copay; other services, such as hospital and lab, covered at 90%	
Short-term rehabilitation (limits apply) <sup>11</sup>	80%	60%	100% after \$50 copay if received in doctor's office or special rehabilitation facility; otherwise, covered at 90%	
Autism treatment (inpatient/ outpatient services, medication management and diagnostic services, and Applied Behavioral Analysis (ABA); speech, occupational and physical therapy, each up to 60 visits/year)	80%	60%	100% after \$50 copay	
Hearing aids (maximum benefit of \$3,000 every 36 months)	80%	60%	90%	
Routine eye exam <sup>4</sup>	100% — deductible waived	60%	100% — deductible waived	
Routine hearing exam⁴	100% — deductible waived	60%	100% — deductible waived	
Gym Membership	\$19 initiation fee and \$19/month to \$99/month access charge, based on gym tier	Not covered	\$19 initiation fee and \$19/month to \$99/month access charge, based on gym tier	
Travel Expense Reimbursement	100% of travel and lodging expenses to obtain covered services not available within 100 miles of the patient's home. Maximum of \$50/day per person for patient and one approved caregiver (or two approved caregivers for a child). Annual limit of \$10,000/year per patient.			
Prescription Drug Coverage				
	For covered presc	ription drugs, you pay:		
Deductible		N/A		
Retail (30-day supply)	Generio list of d	c Preventive Drugs: \$10 copay from a de rugs and conditions	signated	
	Other D	rugs:		
	• Gener	ic: 15%, \$10 min. and \$50	max.	
	• Prefer	red Brand: 20%, \$25 min. and \$10	0 max.	
	• Non-P	referred Brand: 30%, \$50 min. and \$20	0 max.	
Specialty Drugs	\$0 copa	ay if enrolled in PrudentRx <sup>12</sup>		
(30-day supply)		nrolled in PrudentRx: 30%		
Mail-Order and CVS Retail (90-day supply)	Generio list of d	Generic Preventive Drugs: \$20 copay from a designated list of drugs and conditions		
	Other D	rugs:		
	• Gener	ic: \$ 25		
	• Prefer	red Brand: \$ 68		
	• Non-P	referred Brand: \$125		

<sup>&</sup>lt;sup>9</sup> Spinal manipulation includes non-surgical spinal manipulation provided by chiropractor, physical therapist or other applicable licensed provider — up to 20 visits/year. The limit applies to the total of both in-network and out-of-network visits.

 $<sup>^{10}\ \</sup>text{In\,vitro\,fertilization\,benefit\,limited\,to\,\$10,000/lifetime\,for\,medical\,and\,\$5,000/lifetime\,for\,associated\,prescription\,drugs.}$ 

 $<sup>^{11}\</sup> The\ combined\ maximum\ for\ physical,\ occupational\ and\ speech\ therapy\ is\ 60\ visits/year.\ The\ limit\ applies\ to\ the\ total\ of\ both\ in-network\ and\ out-of-network\ visits.$ 

<sup>&</sup>lt;sup>12</sup> You must enroll in PrudentRx to participate. A list of eligible specialty drugs is available online at <u>www.mycpchembenefits.com/health</u> under "CVS Caremark." If you are not enrolled in PrudentRx, you will pay 30% co-insurance for specialty drugs.

<sup>&</sup>lt;sup>13</sup> Under the True Accumulator program, manufacturer's coupon payments for specialty drugs will not count toward your medical plan deductible, co-insurance or out-of-pocket maximum.

### 2024 Medical Contribution Rates

The following chart shows the 2024 monthly contributions for each option. Remember, your contributions for coverage are deducted from your pay on a pre-tax basis.

	YOUR CONTRIBUTIONS	COMPANY CONTRIBUTIONS	TOTAL
Value CDH Plan			
Employee-Only	\$ 15.30	\$ 737.90	\$ 753.20
Employee + Spouse	\$ 66.68	\$1,630.80	\$1,697.48
Employee + Child(ren)	\$ 57.40	\$1,403.82	\$1,461.22
Employee + Family	\$ 79.88	\$1,953.76	\$2,033.64
Choice PPO Plan			
Employee-Only	\$112.70	\$ 737.90	\$ 850.60
Employee + Spouse	\$286.24	\$1,630.80	\$1,917.04
Employee + Child(ren)	\$246.38	\$1,403.82	\$1,650.20
Employee + Family	\$342.92	\$1,953.76	\$2,296.68
Select EPO Plan			
Employee-Only	\$250.10	\$ 737.90	\$ 988.00
Employee + Spouse	\$595.88	\$1,630.80	\$2,226.68
Employee + Child(ren)	\$512.94	\$1,403.82	\$1,916.76
Employee + Family	\$713.88	\$1,953.76	\$2,667.64

Note: You will pay a \$100/month pre-tax surcharge — in addition to the monthly contribution above — if your spouse is enrolled as a covered dependent in Chevron Phillips Chemical's medical plan and they have access to other medical coverage through their employer (other than CPChem).

# **DID YOU KNOW?**

If you enroll in the Value CDH Plan, the Company will contribute money to a Health Savings Account (HSA) that you can use to reimburse yourself for eligible health care expenses.

If you read and agree to Fidelity's HSA terms and conditions on the Alight site during Open Enrollment, Fidelity will set up an HSA account for you. Then, Chevron Phillips Chemical will contribute \$500 to your HSA for Employee-Only coverage or \$1,000 for all other coverage levels in 2024. You can also contribute pre-tax dollars through convenient payroll deductions.




# Critical Illness Plan

Critical illness insurance offers valuable protection by helping pay out-of-pocket costs associated with serious health conditions, such as heart attack, stroke, bypass surgery, renal failure, organ transplants, Alzheimer's Disease and certain cancers. The Critical Illness Plan, offered through MetLife, provides a lump-sum benefit to be used however you choose. You can elect coverage amounts of \$10,000, \$20,000 or \$30,000 for you and/or your family. It is separate from the medical plan, so benefits are payable regardless of whether or not you have met your medical deductible. The plan is available to all employees, but it may be especially helpful to provide "stop gap" coverage for Value CDH Plan participants because of that option's high deductibles. Coverage is voluntary and 100% employee-paid.



The following chart shows the 2024 monthly contributions per \$10,000 in coverage under



the Critical Illness Plan. Coverage of \$20,000 is 2x the rates shown below and coverage of \$30,000 is 3x the rates shown below. Your contributions for coverage are deducted from your pay on an after-tax basis. Therefore, any benefit payments you receive from the plan are non-taxable.

	CRITICAL ILLNESS PLAN PREMIUMS PER \$10,000 IN COVERAGE				
EMPLOYEE'S AGE	Employee-Only	Employee + Spouse	Employee + Child(ren)	Employee + Family	
Under 25	\$ 0.90	\$ 1.79	\$ 2.57	\$ 3.47	
25 – 29	\$ 1.00	\$ 2.01	\$ 2.68	\$ 3.68	
30 – 34	\$ 1.70	\$ 3.18	\$ 3.37	\$ 4.86	
35 – 39	\$ 2.84	\$ 5.20	\$ 4.51	\$ 6.88	
40 – 44	\$ 4.75	\$ 8.56	\$ 6.42	\$ 10.23	
45 – 49	\$ 7.74	\$ 13.76	\$ 9.42	\$ 15.44	
50 – 54	\$ 12.16	\$ 21.08	\$ 13.84	\$ 22.76	
55 – 59	\$ 17.99	\$ 30.58	\$ 19.67	\$ 32.26	
60 – 64	\$ 26.61	\$ 44.67	\$ 28.29	\$ 46.34	
65 – 69	\$ 41.17	\$ 68.17	\$ 42.84	\$ 69.85	
70+	\$ 60.95	\$103.02	\$ 62.62	\$104.70	

# **Dental Plan**

You have two dental plan options from which to choose:

- The Comprehensive Dental Plan
- The Preventive Dental Plan

The following chart shows the services covered under the two dental plan options.



	COMPREHENSIVE DENTAL PLAN	PREVENTIVE DENTAL PLAN		
General Information	_			
Aetna network	Dental PPO/PDN with PPO II Network	Dental PPO/PDN with PPO II Network		
Deductible	\$ 50/Employee-Only \$100/Employee + Spouse \$150/Employee + Child(ren) \$150/Employee + Family	None		
Plan year maximum	\$2,000/person	None		
For the following treatments and services, the dental plan options pay:				
Covered Services				
Diagnostic and preventive care	100%	100%		
Basic services*	80%	Not covered		
Major services*	50%	Not covered		
Orthodontia				
- Adults	50%	Not covered		
- Children	50%	Not covered		
– Lifetime maximum	\$2,000	Not covered		

<sup>\*</sup> Benefits are paid after the deductible is met. For details on covered treatments and services, please refer to the Dental Plan Summary Plan Description at <a href="https://www.mycpchembenefits.com">www.mycpchembenefits.com</a> under "Benefit Handbooks."

# **2024 Dental Contribution Rates**

The following chart shows the 2024 monthly contributions for the dental plan options. Your contributions for coverage are deducted from your pay on a pre-tax basis.

	YOUR CONTRIBUTIONS	COMPANY CONTRIBUTIONS	TOTAL
Comprehensive Dental Plan			
Employee-Only	\$23.78	\$23.78	\$ 47.56
Employee + Spouse	\$47.56	\$47.56	\$ 95.12
Employee + Child(ren)	\$49.96	\$49.96	\$ 99.92
Employee + Family	\$73.73	\$73.73	\$147.46
Preventive Dental Plan			
Employee-Only	\$ 8.70	\$ 8.70	\$ 17.40
Employee + Spouse	\$17.40	\$17.40	\$ 34.80
Employee + Child(ren)	\$18.27	\$18.27	\$ 36.54
Employee + Family	\$26.97	\$26.97	\$ 53.94

# Vision PLUS Plan

Under the Vision PLUS Plan, you can see an in-network VSP provider or an out-of-network provider, but the plan will pay a higher level of benefits if you see an in-network provider. To find an in-network provider, visit <a href="https://www.vsp.com">www.vsp.com</a>. Keep in mind that the medical plan options still cover an annual in-network non-corrective eye exam — but if you enroll in the Vision PLUS Plan, you will also have coverage for a corrective eye exam, lenses, frames and contacts.

The following chart shows the services covered under the Vision PLUS Plan.

VISION PLUS PLAN — VSP		
	IN-NETWORK	OUT-OF-NETWORK
Eye exam, including corrective exam and contact lens fitting and evaluation (once per calendar year)	Covered 100%	Reimbursed up to \$45
Frames (once every two calendar years)	Covered up to \$150; 20% discount on any amount over \$150	Reimbursed up to \$70
Lenses (once per calendar year)  - Single  - Bifocal  - Trifocal  - Lenticular	Covered 100% Covered 100% Covered 100% Covered 100%	Reimbursed up to \$30 Reimbursed up to \$50 Reimbursed up to \$65 Reimbursed up to \$100
Progressive lenses (once per calendar year)  – Standard  – Premium  – Custom	VSP member cost: \$55 VSP member cost: \$95 – \$105 VSP member cost: \$150 – \$175	Reimbursed up to \$50 Reimbursed up to \$50 Reimbursed up to \$50
Contacts (once per calendar year in lieu of eyeglass lenses; applies to all three items below)  - Elective  - Medically necessary  - Contact lens fitting and evaluation	Covered up to \$130 Covered 100% Covered 100%	Reimbursed up to \$105 Reimbursed up to \$105 Included in eye exam reimbursement above
Second annual eye exam related to diabetic eye disease, glaucoma or age-related macular degeneration (AMD)	\$20 copay	Not covered

# **2024 Vision Contribution Rates**

The following chart shows the 2024 monthly contributions for Vision PLUS Plan coverage. Your contributions for coverage are deducted from your pay on a pre-tax basis.

VISION PLUS PLAN — YOUR CONTRIBUTIONS		
Employee-Only \$ 6.72		
Employee + Spouse \$13.44		
Employee + Child(ren) \$14.13		
Employee + Family	\$22.59	



# Other Benefit Options to Consider

Besides health care coverage, you'll also be eligible to enroll in — or make changes to — other benefit options during Open Enrollment. For more information on any of these benefit plans, please refer to the Summary Plan Descriptions at <a href="https://www.mycpchembenefits.com">www.mycpchembenefits.com</a> under "Benefit Handbooks."

# **Flexible Spending Accounts**

Flexible Spending Accounts (FSAs) allow you to set aside pre-tax dollars to reimburse yourself for eligible health and/or dependent care expenses. Each year during the Open Enrollment period, you decide if you want to participate in the Health Care Flexible Spending Account (HCFSA), the Limited-Purpose Flexible Spending Account (LPFSA) and/or the Dependent Care Flexible Spending Account (DCFSA) for the following year.

Keep in mind that if you enroll in the *Value CDH Plan* or another IRS-qualified high deductible medical plan, you cannot participate in an HCFSA, but you have the option to participate in an LPFSA. You can use the LPFSA to set aside pre-tax dollars and reimburse yourself for eligible expenses, such as dental and vision expenses. You can also use the account for other HCFSA-eligible expenses after you have met your *Value CDH Plan* deductible.

# **2024 FSA MAXIMUMS**

For 2024, the maximum annual amounts you can contribute are:

- \$3,050 to the HCFSA or LPFSA (if you and your spouse both have access to an HCFSA, you can each contribute \$3,050 for a total of \$6,100 per family).
- \$5,000 to the DCFSA (if you are married and file a joint tax return, the \$5,000 annual limit for the DCFSA applies to you and your spouse together).

The money in your FSAs must be spent by the end of the plan year and reimbursement must be requested by March 31st of the next plan year or you lose it.

# **Health Savings Account**

The Health Savings Account (HSA) is a special account that you're eligible for when you elect the *Value CDH Plan*, as long as you and your covered dependents are not also otherwise covered by any other medical plan other than an IRS-qualified high-deductible health plan (including any Medicare plans). If you were automatically enrolled in Medicare Part A when you turned 65, you cannot (nor can the Company) contribute to the HSA until you waive Medicare coverage. The purpose of the account is to accumulate funds to pay your out-of-pocket health care costs, such as your deductible and co-insurance amounts. Unlike the HCFSA or LPFSA, any money remaining in your HSA at the end of the year rolls over for use in future years.

When you enroll in the Value CDH Plan, agree to Fidelity's HSA terms and conditions on the Alight site, and an account is opened with Fidelity (if you elect the Value CDH Plan for the first time), Chevron Phillips Chemical will contribute \$500 to your HSA for Employee-Only coverage or \$1,000 for Employee + Spouse, Employee + Child(ren) or Employee + Family coverage. You can also contribute and invest pre-tax dollars through convenient payroll deductions.

# **2024 HSA MAXIMUMS**

For 2024, the combined employer and employee HSA contribution limits are:

- \$4,150 for Employee-Only coverage
- \$8,300 for Employee + Spouse, Employee + Child(ren) or Employee + Family coverage

If you are at least age 55, are not enrolled in Medicare, are not receiving Medicare benefits (including Medicare Part A or Part B benefits) and are otherwise eligible, you may elect to make a catch-up contribution of an additional \$1,000 to your HSA.

# Life Insurance

Life insurance pays a benefit to your beneficiary in the event of your death, or to you in the event of your enrolled dependent's death. The Company provides you **basic life insurance** equal to one times your current annual pay — with a minimum benefit of \$10,000 and a maximum benefit of \$300,000. Your coverage amount is rounded up to the next higher \$1,000, if not already a multiple of \$1,000.

# IMPORTANT NOTE FOR OPEN ENROLLMENT

If you're already enrolled in supplemental employee life insurance, you'll able to elect a one times increase of supplemental life without providing a statement of health (up to the lesser of three times base salary or \$400,000) during 2024 Open Enrollment only.

You will need to provide Evidence of Insurability if you make your first request for supplemental employee life insurance or supplemental dependent life insurance during Open Enrollment. It's important to take action on your Evidence of Insurability as soon as possible, but no later than March 31, 2024.

During Open Enrollment, you may elect **supplemental life insurance** for yourself and your eligible dependents, as follows:

# Employee Supplemental Life

- Coverage of one to eight times your current annual pay, with a minimum of \$10,000 and a maximum of \$600,000.
- Your coverage is rounded up to the next higher \$1,000 if not already a multiple of \$1,000.
- The maximum coverage you may have for both basic (Company-provided) and supplemental life insurance combined is \$900,000.

# Dependent Supplemental Life

If you elect supplemental life insurance for yourself, you may also buy supplemental life coverage for:

- Your spouse in \$10,000 increments, with a minimum of \$10,000 and a maximum of \$250,000 or the combined total of your basic and supplemental life insurance, whichever is less.
- Your eligible dependent children with coverage of \$5,000, \$10,000 or \$15,000 for each child.

# Accidental Death and Personal Loss (AD&PL) Insurance

If you or your eligible dependent suffers certain accidental injuries, the AD&PL benefit will pay a percentage of your benefit. Your **basic Company-paid AD&PL insurance** is one times your current annual pay, rounded up to the next higher \$1,000 if not already a multiple of \$1,000. The maximum coverage is \$300,000.

You may elect Employee-Only or Family **supplemental AD&PL insurance** in \$10,000 increments, with a minimum of \$50,000 and a maximum of 10 times your current annual pay (rounded up to the next \$10,000) or \$1,000,000, whichever is less.

If you elect Family supplemental AD&PL coverage, your eligible dependents' coverage amounts will be:

- Spouse only 65% of employee coverage.
- Spouse and children 55% of employee coverage for spouse and 20% for each child.
- Children only 25% of employee coverage for each child.

# Company-Paid Long-Term Disability (LTD) Insurance

Long-term disability (LTD) insurance is designed to provide you with financial assistance when you have an injury or illness that lasts longer than 26 weeks. Chevron Phillips Chemical provides all eligible employees LTD coverage equal to 60% of your basic monthly earnings (which does not include awards, bonuses and unscheduled overtime), up to a maximum benefit of \$12,000 per month, subject to personal income tax, upon disability. All employees are automatically enrolled in LTD benefits with no Evidence of Insurability required to receive coverage.




# **Insurance Premiums**

The following charts show the 2024 monthly contributions for supplemental life and supplemental AD&PL insurance.

	SUPPLEMENTAL LIFE INSURANCE PREMIUMS				
	SUPPLEMENTAL EMPLOYEE SUPPLEMENTAL SP LIFE INSURANCE LIFE INSURANCE				
Age	Monthly Rate Per \$1,000 of Coverage	Monthly Rate Per \$1,000 of SUPPLEMENTAL Age Coverage LIFE INSURA		-	
29 and under	\$0.036	29 and under	\$0.041	\$5,000 per child	\$0.52 per month*
30 – 34	\$0.041	30 – 34	\$0.047	\$10,000 per child	\$1.05 per month*
35 – 39	\$0.055	35 – 39	\$0.062	\$15,000 per child	\$1.57 per month*
40 – 44	\$0.071	40 – 44	\$0.078	* Price covers all children, up to age 26, no matter how many children you enroll.	
45 – 49	\$0.116	45 – 49	\$0.130		
50 – 54	\$0.196	50 – 54	\$0.216		
55 – 59	\$0.333	55 – 59	\$0.370		
60 – 64	\$0.488	60 – 64	\$0.606		
65 – 69	\$0.794	65 – 69	\$0.878		
70+	\$1.540	70+	\$1.718		

SUPPLEMENTAL ACCIDENTAL DEATH AND PERSONAL LOSS (AD&PL) INSURANCE PREMIUMS		
Coverage For Monthly Rate Per \$1,000 of Coverage		
Employee-Only	\$0.022	
<b>Family</b> \$0.032		





# **Group Legal Plan**

When you enroll in the Group Legal Plan through MetLife Legal Plans, a licensed attorney can assist you with a number of legal matters. If you use one of MetLife Legal Plan's more than 14,000 in-network attorneys, you are entitled to unlimited in-office or phone consultations on covered matters including:

- Estate planning (for example wills, living wills, trusts and powers of attorney).
- Family law (for example adoptions, IRS audits, traffic tickets, name changes, bankruptcy services, home sales/purchases, property tax assessments, debt collection and immigration).
- ID theft services (for example prevention resources and assistance following ID theft).

Group Legal coverage is available for \$14.85 per month. Your contributions for coverage are deducted from your pay on an after-tax basis. The plan covers you, your spouse and your eligible dependents.

# **Group Home & Auto Insurance**

Chevron Phillips Chemical has negotiated group rates through Liberty Mutual for homeowners, automobile, condominium and renters insurance. Group home and auto coverage is not an integrated part of the Open Enrollment process. You can call Liberty Mutual at 1-800-837-5254 anytime to receive a quote and purchase a policy at group rates. You pay Liberty Mutual directly for coverage through electronic fund transfers, online payments or direct billing.

# Eligible Dependents

If you enroll in coverage for yourself, you may also enroll your eligible dependents. If you enroll a new dependent for the first time during Open Enrollment, you will be required to provide proof of eligibility for that dependent. Eligible dependents include:

- Your legally married spouse (excluding common law spouses and domestic partners) in any jurisdiction, regardless of gender or state of residence.
- Your dependent children including biological children, stepchildren, foster children, legally adopted children, children legally placed for adoption and children under your permanent legal guardianship or permanent sole managing conservatorship — if they are one of the following:
  - Under age 26, regardless of marital, student or employment status;
  - Your mentally or physically disabled child, as defined above, age 26 or older who was covered under the plan before he or she reached age 26; or
  - A child, as defined above, who is the subject of a valid Qualified Medical Child Support Order (QMCSO), as determined by the plan administrator.

**Note:** If you enroll a dependent who doesn't meet the plan's eligibility requirements or don't cancel coverage within 31 calendar days of when a dependent ceases to meet the plan's dependent eligibility requirements (for example, if you get divorced), he or she will be considered an ineligible dependent and will be removed from coverage. In addition, the plan has the right to request reimbursement of any claims or expenses paid for an ineligible dependent.

# **Using Online Tools**

There are many resources you can find online to help you before, during and after Open Enrollment.

# WHAT CAN I FIND ON ...?

# www.mycpchembenefits.com



### Click on "2024 Benefits Open Enrollment"

 Here you'll find enrollment guides, supplemental materials and a link to the enrollment site.

# Click on "Benefit Handbooks" for the Summary Plan Descriptions

 The Summary Plan Descriptions give detailed information about all of our benefit plans.

### Click on "Contacts"

 Phone numbers and websites for each of the plan vendors are listed here.

# digital.alight.com/cpchem



# Access your CPChem Benefits Service Center portal, hosted by Alight

- Make your annual benefit elections during Open Enrollment.
- Initiate benefits changes within 31 days after a qualified life event.
- Submit dependent verification documents to Alight and complete Evidence of Insurability for MetLife coverages.
- Conveniently access other health plan vendorpartner websites.

# www.healthadvocate.com/members



### Benefits at-a-glance

 Get a snapshot of your benefits package including medical, dental, vision and pharmacy benefits.

### Become more informed

 Access trusted information on virtually any health topic.

# Save money and make smarter choices

 Use the Health Cost Estimator+ tool to estimate and compare costs for medical procedures.

# Get live support

 A HealthAdvocate team member will be standing by to answer your questions and provide personalized help at 1-866-799-2731 or answers@healthadvocate.com.

# www.bcbstx.com



# The "Blue Access for Members" website helps you get the most out of your health care benefits

- Use the Provider Finder® tool to search for an in-network provider, hospital or pharmacy. You can search as a guest for providers in the Blue Choice PPO network.
- Use the Cost Estimator tool to find the price of hundreds of tests, treatments and procedures.
- Download the app.
- Sign up for text or email alerts.
- Request or print your ID card.
- Check the status or history of a claim.
- View or print Explanation of Benefits statements.

### www.caremark.com



### Check drug costs and coverage

 View side-by-side cost comparisons of your medications to see where you can save.

# Manage all your Rx in the same place

 Easily manage prescriptions you get from your local pharmacy or by mail in one place. Specialty drugs can be managed at <u>www.cvsspecialty.com</u>.

# **Quick start new orders**

 Transfer a current prescription, or submit a new one, with a picture of the label (or a written Rx).

# www.myactivehealth.com/cpchem



# Click on "Your Journey to Wellness" for details about the CPChem Wellness Program

 Track your progress toward the wellness reward incentives, find a Quest Patient Service Center for your biometric screening, and more.

# Click on "My Health" and then "Health Record"

 Access your Personal Health Record to look up your claims and find other personal health information.

# **Legal Notices**

The Health Insurance Portability and Accountability Act of 1996 (HIPAA) requires that you receive the following legal notices.

### **Special Enrollment Notice**

If you decline enrollment for yourself or your dependents (including your spouse) because of other health insurance coverage or group health plan coverage, you and your dependents may in the future be able to enroll yourself or your dependents in Chevron Phillips Chemical Company LP Health and Welfare plans if you lose your other coverage. You must request enrollment within 31 days after your other coverage ends. In addition, if you have a new dependent as a result of marriage, birth, adoption or placement for adoption, you may be able to enroll yourself and your dependents if you were previously not enrolled. You must enroll within 31 days after marriage, birth, adoption or placement for adoption. If you lose Medicaid or Children's Health Insurance Program (CHIP) coverage because you are no longer eligible, you must request enrollment within 60 days after the loss of such coverage.

If you request a change due to a special enrollment event within the 31 day timeframe, coverage will be effective the date of the special enrollment event. In addition, you may enroll in Chevron Phillips Chemical's medical plan if you become eligible for a state premium assistance program under Medicaid or CHIP. You must request enrollment within 60 days after you gain eligibility for medical plan coverage. If you request this change, coverage will be effective the first of the month following your request for enrollment. Specific restrictions may apply, depending on federal and state law.

### **Privacy Protections**

HIPAA imposes requirements on employer health plans concerning the use and disclosure of individual health information. To obtain a copy of the privacy notice for Chevron Phillips Chemical Company LP Health and Welfare plans, contact the CPChem Benefits Service Center at 1-833-964-3575.

### **Notice of Creditable Coverage**

(for employees eligible for Medicare — over-age-65 employees and certain disabled employees)

Please read this notice carefully. It has information about prescription drug coverage available under Chevron Phillips Chemical's medical plans and prescription drug coverage available for people with Medicare. It also tells you where to find more information to help you make decisions about your prescription drug coverage.

You may have heard about Medicare's prescription drug coverage (called Part D), and wondered how it would affect you. Prescription drug coverage is available to everyone with Medicare through Medicare prescription drug plans. All Medicare prescription drug plans provide at least a standard level of coverage set by Medicare. Some plans also offer more coverage for a higher monthly premium.

Individuals can enroll in a Medicare prescription drug plan when they first become eligible, and each year from October 15 through December 7. Individuals leaving employer/union coverage may be eligible for a Medicare Special Enrollment Period.

If you are covered by a Chevron Phillips Chemical medical plan, you'll be interested to know that the prescription drug coverage under our plans is, on average, at least as good as standard Medicare prescription drug coverage for 2024. This is called creditable coverage. Coverage under these plans will help you avoid a late Part D enrollment penalty if you are or become eligible for Medicare and later decide to enroll in a Medicare prescription drug plan.

If you decide to enroll in a Medicare prescription drug plan and you are an active employee or family member of an active employee, you may also continue your employer coverage. In this case, the Chevron Phillips Chemical medical plan will continue to pay primary or secondary as it had before you enrolled in a Medicare prescription drug plan. If you waive or drop Chevron Phillips Chemical coverage, Medicare will be your only payer. You can re-enroll in the Chevron Phillip Chemical plan only during the annual benefits enrollment period or if you have a Special Enrollment event for the Chevron Phillips Chemical plan.

You should know that if you waive or leave coverage with Chevron Phillips Chemical and you go 63 days or longer without creditable prescription drug coverage (once your applicable Medicare enrollment period ends), your monthly Part D premium will go up at least 1% per month for every month that you did not have creditable coverage. For example, if you go 19 months without coverage, your Medicare prescription drug plan premium will always be at least 19% higher than what most other people pay. You'll have to pay this higher premium as long as you have Medicare prescription drug coverage. In addition, you may have to wait until the following October to enroll in Part D.

If you are no longer an active employee and you and/or your spouse are over age 65, Chevron Phillips Chemical no longer provides medical plan coverage including prescription drug coverage and you should enroll in Medicare and a Medicare prescription drug plan.

# For more information about this notice or your current prescription drug coverage...

Contact the CPChem Benefits Service Center at 1-833-964-3575. **Note:** You'll get this notice each year. You may receive this notice at other times in the future — such as before the next period you can enroll in Medicare prescription drug coverage, if Chevron Phillips Chemical's coverage changes, or upon your request.

# For more information about your options under Medicare prescription drug coverage...

More detailed information about Medicare plans that offer prescription drug coverage is in the *Medicare & You* handbook. Medicare participants will get a copy of the handbook in the mail every year from Medicare. You may also be contacted directly by Medicare prescription drug plans. Here's how to get more information about Medicare prescription drug plans:

- Visit www.medicare.gov for personalized help.
- Call your State Health Insurance Assistance Program (see a copy of the Medicare & You handbook for the telephone number).
- Call 1-800-MEDICARE (1-800-633-4227). TTY users should call 1-877-486-2048.

For people with limited income and resources, extra help paying for a Medicare prescription drug plan is available. Information about this extra help is available from the Social Security Administration (SSA). For more information about this extra help, visit SSA online at <a href="https://www.socialsecurity.gov">www.socialsecurity.gov</a> or call 1-800-772-1213 (TTY 1-800-325-0778).

Remember: Keep this creditable coverage notice. If you enroll in a Medicare prescription drug plan after your applicable Medicare enrollment period ends, you may need to provide a copy of this notice when you join a Part D plan to show that you are not required to pay a higher Part D premium amount.

For more information about this notice or your prescription drug coverage, contact:

Chevron Phillips Chemical Company Health Plan Administrator 10001 Six Pines Drive The Woodlands, TX 77380

Phone: 832-813-4100

# Women's Health and Cancer Rights Act (WHCRA)

If you have had or are going to have a mastectomy, you may be entitled to certain benefits under the Women's Health and Cancer Rights Act of 1998 (WHCRA). For individuals receiving mastectomy-related benefits, coverage will be provided in a manner determined in consultation with the attending physician and the patient, for:

- All stages of reconstruction of the breast on which the mastectomy was performed;
- Surgery and reconstruction of the other breast to produce a symmetrical appearance;
- Prostheses; and
- Treatment of physical complications of the mastectomy, including lymphedema.

These benefits will be provided subject to the same deductibles and co-insurance applicable to other medical and surgical benefits provided under the medical plan.

### **Newborns' and Mothers' Health Protection Act**

Group health plans and health insurance issuers generally may not, under Federal law, restrict benefits for any hospital length of stay in connection with childbirth for the mother or newborn child to less than 48 hours following a vaginal delivery, or less than 96 hours following a cesarean section. However, Federal law generally does not prohibit the mother's or newborn's attending provider, after consulting with the mother, from discharging the mother or her newborn earlier than 48 hours (or 96 hours, as applicable). In any case, plans and issuers may not, under Federal law, require that a provider obtain authorization from the plan or the insurance issuer for prescribing a length of stay not in excess of 48 hours (or 96 hours).

If you would like more information about maternity benefits, please contact your plan administrator.





This enrollment package is presented as a matter of information and as an expression of management policy. It isn't intended to constitute a promise or contractual commitment by the Company of your continued employment and eligibility for benefits. The Company reserves the right to unilaterally change or terminate any or all of its employee benefit plans and programs at any time and without prior notice. Also, modifications may be necessary to comply with applicable legal requirements. In the event of any inconsistency between a statement contained in this enrollment package and the relevant plan document, plan summary or plan prospectus, the plan document, plan summary or plan prospectus will control over the statement in this enrollment package. Employees covered by collective bargaining agreements will also be subject to the benefit plan provisions contained in the applicable collective bargaining agreements.